Asian Journal of Pregnancy and Childbirth

3(1): 38-49, 2020; Article no.AJPCB.56684



Exclusive Breastfeeding Practice (EBF), Survival Function and Factors Associated with the Early Cessation of EBF in Developing Countries

Nahian Rahman^{1*}, Md. Ruhul Kabir¹, Marium Sultana¹, Md. Mahmudul Islam¹, Mohammad Rahanur Alam¹, Moumita Dey¹ and Md. Sakib Hossain¹

¹Department of Food Technology and Nutrition Science, Noakhali Science and Technology University, Sonapur-3814, Bangladesh.

Authors' contributions

This work was carried out in collaboration among all authors. Authors MRK and NR conceptualized the idea, analyzed updated evidence, conducted the study, analyzed the data and prepared the manuscript and drafting. Authors MS and MMI helped in drafting process and comparison. All other authors helped in manuscript preparation, drafting and submission.

Article Information

<u>Editor(s):</u> (1) Dr. Oslinah Buru Tagutanazvo, University of Swaziland, Swaziland. <u>Reviewers:</u> (1) Shigeki Matsubara, Jichi Medical University, Japan. (2) Luiz Antonio Del Ciampo, University of São Paulo, Brazil. Complete Peer review History: <u>http://www.sdiarticle4.com/review-history/56684</u>

Review Article

Received 20 February 2020 Accepted 27 April 2020 Published 02 May 2020

ABSTRACT

Exclusive breastfeeding (EBF) till first six months has been constantly discussed in terms of variable practice across societies. The reasons for this fluctuation remain speculative at this point though. Thus, to investigate the issue further considering its importance, this study was conducted which aimed at providing a comprehensive analysis of the prevalence of exclusive breast-feeding, associated factors of early cessation and their effect on survival function of child in developing countries. The study is a literature review based current evidence found in different journals. The analysis shows the prevalence of EBF has not increased significantly and varies in different developing countries mostly hovering around 50% in best scenario and around 35% in most of the countries according to UNICEF global database of 2019. The factors most frequently associated with the breastfeeding exclusively were maternal employment, education, age, mode of delivery, post-natal care and adequacy of breast milk and the effect of these factors on the survival of baby's has been presented by considering Kaplan-Meier survival estimates found out by different

studies. The study also discussed the numerous benefits EBF have on child and mother's health and how important it is to consider the existing viewpoints towards EBF so that the practice can be improved further in developing countries. The factors responsible for early cessation of EBF reiterated by many studies, yet the lifesaving practice is not in satisfactory level due to largely maternal health and socioeconomic determinants. Hence, proper concerted actions required for the improvement of EBF practice in many developing countries.

Keywords: Exclusive breastfeeding; associated factors; survival analysis; developing countries.

1. INTRODUCTION

Breastfeeding is one of the vital areas of public health because it has a direct influence on the wider population's overall quality of health and mortality levels [1]. As well as being the key source of enough nutrition for breastfed infants, it offers well-known short-term benefits in lowering the risk of mortality and infectious diseases [2]. Prior studies have also confirmed the long-term protection breastfeeding offers against noncommunicable diseases [3]. For these reasons, and on the basis of strong, long-established evidence, the World Health Organization (WHO) and the United Nations Children's Fund (UNICEF) have both recommended that new mothers initiate breastfeeding within 1 hour of giving birth, then exclusively breastfeed their infants for the first 6 months of life, and continue breastfeeding up to the age of 2 years and beyond [4,5]. Breastfeeding is a natural food that serves as a complete source of infant nutrition for the first six months of life. It contains all the necessary nutrients provided in a bio available and easily digestible form, protecting both mothers and children against illnesses and diseases with immunological properties [6]. Breast milk contains essential fatty acids needed for the infant's growing brain, eyes, and blood vessels and these are not available in other types of milk. Breastfeeding on demand at day and night at least 8 times in 24 hours will provide more milk as suckling stimulates milk production [7].

Early initiation of breastfeeding should be promoted and prelacteal feeds should be discouraged. Because of its high levels of vitamin A, antibodies, and other protective factors, the colostrum is often considered the baby's first immunization [7]. Simple, valid and reliable indicators are essential to track the progress and guide investment to improve nutrition and health during the first two years of life. Of the indicators, exclusive breastfeeding ranks first, being estimated to have the potential to prevent 13% of all deaths. Indeed, of the 6.9 million under-five children that were reported to be dead globally in 2011, an estimated 1 million lives could have been saved by simple and accessible practices such as EBF [8].

Previous studies have reported several predictors of the cessation of EBF. Differences are evident not just between countries but also within the same country. Several factors have been shown to be associated with EBF: variations between urban and rural areas, infant's age, mothers' employment status and knowledge good education level. about breastfeeding practices, occupation, monthly household income, mothers' smoking status, socio-economic position, prelacteal feeding, parity, positive attitudes towards EBF, intent to exclusively breastfeed before delivery, timely initiation of breastfeeding, mode of delivery, infant's birth weight, health system practices, discarding colostrum and community beliefs [9, 10]. However, considering the importance of EBF on baby's and mother's health in short and long term this paper attempted to analyze the effect of various factors on the survival function of the child by considering Kaplan-Meier survival estimates found out by different studies. In addition, attention has been given to discuss on how the practice of EBF can be improved further in developing countries.

2. METHODS

For reviewing, searches are done for getting journal articles into pub med/medline, google scholar, database of open access journals and science direct for relevant data and information.

2.1 Prevalence of EBF in Developing Countries

Exclusive breastfeeding (EBF) practice during the first six months of infant's life is most effective for providing balanced nutrition and for the prevention of child mortality and morbidity. Although EBF is vital to promote infants' growth, development and health, however, globally only 50% of infants under 1 month of age and 30% of infants aged between 1 to 5 months are exclusively breastfed [11]. According to WHO's report on early initiation and exclusive breastfeeding (2011), an overall prevalence of EBF was 36% globally, whereas the lowest rates of EBF were reported in West/Central Africa (20%) and the highest rates of EBF were found in East Asia/Pacific (43%) [12]. Current analyses on global incidence across 140 countries reported an increase in breastfeeding practice in the developing world from 33% in 1995 to 39% in 2010 among infants aged 0–5 months and also an improvement from 35% in 1995 to 47% in 2010 along with countries in Eastern and Southern Africa [13].

The rate of EBF practice in Bangladesh one of the south Asian country was 65% according to (Bangladesh report 2019 the BDHS Demographic and Health Survey 2017-18) [14]. The prevalence of EBF in developing countries according to several studies were higher that reported in some other countries such as Eqypt (9.7%) [15], India (Tamil Nadu, 34%) [16], Saudi Arabia (Al-Hassa, 24.4%) [17] and the USA (16.8%) [18]. However, the prevalence of EBF was found higher in some other parts of the world such as Malaysia (Peninsular, 43.1%) [19], Arbaminch Southern Ethiopia (46.5%) [20], Bahir Dar city of Northwest Ethiopia (50.3%) [21], Debre Markos of Northwest Ethiopia (60.8%) [22], Western India (61.5%) [23] and the Goba district of South East Ethiopia (71.3%) [10].

3. FACTORS AFFECTING DURATION OF EXCLUSIVE BREASTFEEDING

3.1 Parental Education and Maternal Employment

There are various contributing factors that may relate to the duration of exclusive breastfeeding. Parental education and maternal employment were one of the major determinants. A study conducted in Sri Lanka showed the Kaplan-Meier survival estimates for the duration of exclusive breastfeeding and the Comparison of survival curves indicated that parental education and maternal employment were significantly associated with the duration of exclusive breastfeeding as bellows: [25].

The exclusive breastfeeding survival curves of both mothers (Fig. 2) and fathers (not shown) with higher level of education were constantly higher than those of parents with lower level of education. Comparison of survival curves using the log rank test indicated highly significant differences, for both mothers (p < 0.001, chi square = 16.217) and fathers (p < 0.001, chi square = 17.084). The exclusive breastfeeding survival curve of "employed" mothers was constantly higher than that of non-employed mothers (Fig. 3). Around 70% of "employed" mothers continued exclusive breastfeeding until completion of fifth month, whereas only 60% of "non employed" mothers continued exclusive breastfeeding up to four months. Several literatures also described maternal education and employment were women's two major determinants as being associated with exclusive breastfeeding.

3.2 Postnatal Care, Mode of Delivery and Adequacy of Breast Milk

There are another contributing factors that may relate to the duration of exclusive breastfeeding. Postnatal care, mode of delivery and adequacy of mother's breast milk were the other major determinants. A study conducted in South Ethiopia showed the cumulative survival probability of exclusive breastfeeding to six months as bellows: [26].

The cumulative survival probability of exclusive breastfeeding to six months was significantly higher for women who had postnatal care (PNC) as compared to women who had no PNC visit (log rank test, p < 0.001) (Fig. 4).

Fig. 5 described a child's cumulative survival probability of exclusive breastfeeding significantly different between women who had а spontaneous vaginal birth, and women who gave birth by cesarean section (log rank test, p < 0.05). Women who gave birth spontaneously were more likely to sustain exclusive breastfeeding up to six months as compared to women who gave birth through cesarean section and women's perceived inadequacy of breast milk significantly influences duration of exclusive breastfeeding. Fig. 6 also showed the survival curve of women who perceived that their breast milk was inadequate were constantly below the survival curve of the other group (log rank test, p < 0.05). Some other literatures explored the possible association between the postnatal care, mode of delivery and exclusive breastfeeding, and most of them found a statistically significant link between caesarean births and lower exclusive breastfeeding rates at 6 months of age. For instance, a recent study in Saudi Arabia reported an inverse association between caesarean section delivery and exclusive breastfeeding [27].

Rahman et al.; AJPCB, 3(1): 38-49, 2020; Article no.AJPCB.56684

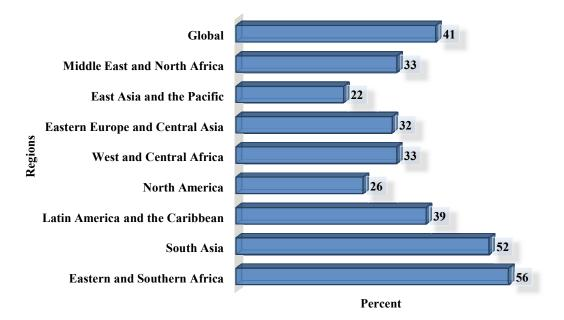


Fig. 1. EBF practice in various regions in the world (Data Source, UNICEF global databases, 2018, based on MICS, DHS and other nationally representative sources, 2013-2018) [24]

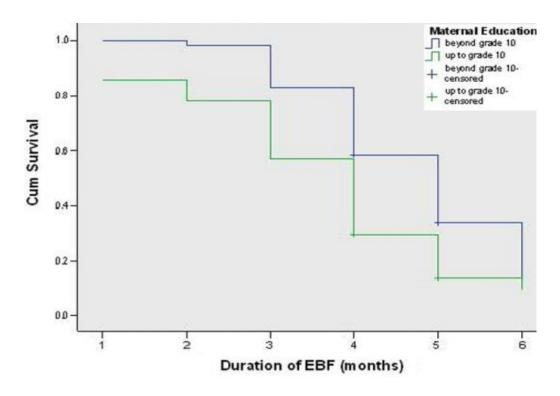


Fig. 2. Comparison of maternal educational level regarding survival data on exclusive breastfeeding

Rahman et al.; AJPCB, 3(1): 38-49, 2020; Article no.AJPCB.56684

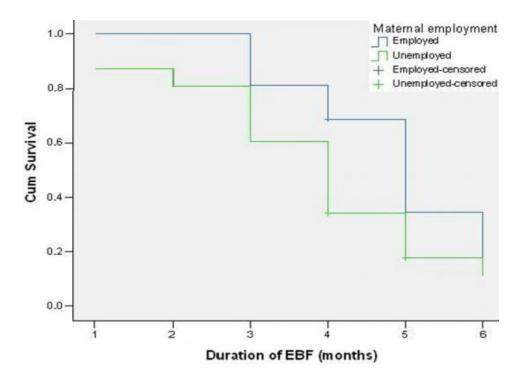


Fig. 3. Comparison of maternal employment status regarding survival data of exclusive breastfeeding

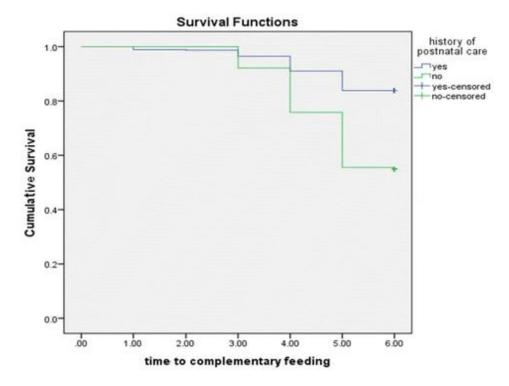


Fig. 4. Cumulative Survival probability of exclusive breastfeeding practice for women who had and had not postnatal care, South Ethiopia, 2016

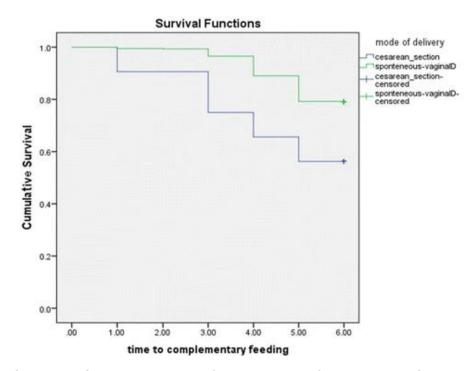


Fig. 5. Cumulative Survival probability of exclusive breastfeeding practice for women who gave birth spontaneously and through cesarean section, South Ethiopia, 2016

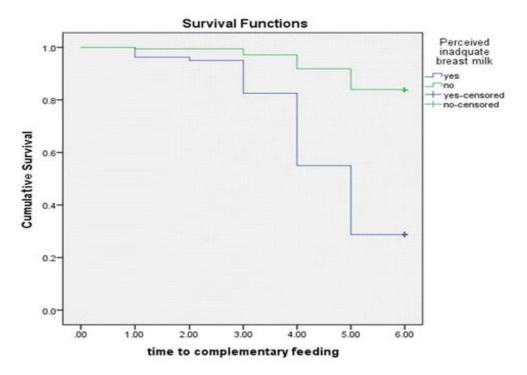


Fig. 6. Cumulative Survival probability of exclusive breastfeeding practice in relation to women's perception on adequacy of their breast milk, South Ethiopia, 2016

3.3 Other Factors

Associations were found by different studies between exclusive breastfeeding and the following factors: number of children, place of residence, night feeding, breastfeeding initiation maternal knowledge of and exclusive breastfeeding [27-29]. Furthermore, other more studies associated the following factors with exclusive breastfeeding practice: total family income, maternal birthplace, paternal education level, maternal nationality, planned feeding method, birth weight, advertisements for breast milk substitutes or teats, prelacteal feeding and advice from relatives [30-32]. A few of the studies also explored the possible associations between other factors and exclusive breastfeeding, such as instances of maternal illness, mothers cohabiting with partners, contraceptive usage, gestational age, and pacifier use, but no significant associations were found with any of these factors.

4. HOW DOES IT HELP TO INFANTS?

4.1 Diarrhea

Compared with infants who were not breastfed, those who were exclusively breastfed had a large and statistically significant reduction in risk for diarrhea. hospitalization for The PAFs (population-attributable fraction) suggest that 53% of diarrhea hospitalizations could have been prevented each month by exclusive breastfeeding and 31% by partial breastfeeding [33]. Exclusive breast feeding in early infancy reduces the risk of severe illness from diarrhea [34]. 1.73 (95% CI: 0.52, 5.75) times more diarrhea-specific clinic visits during the subsequent 43-91-d interval than did infants who were exclusively breastfed during the first 42 d of life [35].

4.2 Respiratory Infection

The prevalence of acute respiratory infection was also significantly associated with lack of exclusive breastfeeding [36]. Compared with infants who were not breastfed, those who were exclusively breastfed had a large and statistically significant reduction in risk for hospitalization for diarrhea (adjusted OR: 0.37; 95% CI: 0.18–0.78) and LRTI (adjusted OR: 0.66; 95% CI: 0.47– 0.92) [33].

4.3 Obesity

Childhood obesity has become a major public health problem in many developed and developing countries [37]. Regarding obesity, breast feeding is a protective factor. This effect is stronger if the children were exclusively breastfed [38]. Besides multiple hierarchical analysis of the exclusive breastfeeding model shows that exclusive breastfeeding was a protective factor against overweight and obesity [39]. A study documented a significantly lower rate of exclusive breastfeeding during the first 4 months in overweight children than in normal-weight children [37]. In Greek a study conducted on preschool children 1-5 years old, and find that the children that were exclusively breastfed were 0.49 and 0.54 times less likely for being overweight at 6 and 12 months of age, respectively, than children that were exclusively formula fed [40]. In Canada a cross-sectional analysis showed that exclusive breastfeeding to 3 months was protective of preschool obesity [41].

4.4 Blood Pressure

Children who had ever been exclusively breast fed had lower systolic blood pressures than those who had never been exclusively breast fed [42]. After adjusting for body mass index, sex and maternal blood pressure, the mean systolic blood pressure was 94.2 mmHg (95% CI 93.5– 94.9 mmHg) in children exclusively formula-fed, 90.9 mmHg (90.2–91.6 mmHg) in those partially breast-fed and 90.3 mmHg (89.5– 91.1 mmHg) in those exclusively breast-fed for at least 15 weeks [43].

4.5 Diabetes

Type 2 diabetes was 59% less common in exclusively breastfed people compared with those who were exclusively bottle-fed [44]. A study suggests that there has an association between short-term (2 months) exclusive breastfeeding and positivity for 1A-2A or the combination of all four diabetes-associated autoantibodies suggests that long-term (4 months) exclusive breastfeeding protects genetically susceptible children from progressive beta-cell autoimmunity during the first years of life [45].

4.6 Cognitive Development of Child

The general consensus of many reports is that intelligence quotient (IQ) is increased in infants who are breastfed for longer than 6 months by 3 to 5 points [46]. The relationship appears to be dose-dependent. However, it also needs to be acknowledged that there are many confounding social factors in the determination of cognitive development. A prospective birth cohort study with a 3-decade follow-up from Brazil (n = 5914 neonates with 3493 followed up) found an important relationship between breastfeeding for 12 months or more and cognitive development [47]:

- Higher IQ scores, a difference of 3.76 points (95% CI = 2.2-5.33)
- Four more years of education, 0.91 years (95% CI = 0.42-1.40)
- Higher monthly income of 341 Brazilian reals (95% CI = 93.8-588.3)

A cohort study from Singapore confirms the benefits of breastfeeding on improved cognitive development in Asian infants. Breastfeeding has not been shown to be associated with the prevention of autism [48].

5. HOW DOES IT HELP TO MOTHERS?

Both short- and long-term health benefits accrue to mothers who breastfeed. Such mothers have decreased postpartum blood loss and more rapid involution of the uterus. Continued breastfeeding leads to increased child spacing secondary to lactational amenorrhea. Prospective cohort studies have noted an increase in postpartum depression in mothers who do not breastfeed or who wean early [49]. A large prospective study on child abuse and neglect perpetuated by mothers found, after correcting for potential confounders, that the rate of abuse/ neglect was significantly increased for mothers who did not breastfeed as opposed to those who did (OR: 2.6; 95% CI: 1.7-3.9) [50]. Studies of the overall effect of breastfeeding on the return of the mothers to their pre-pregnancy weight are inconclusive, given the large numbers of confounding factors on weight loss (diet, activity, baseline Body Mass Index (BMI), ethnicity) [3]. In a covariate-adjusted study of more than 14000 women postpartum, mothers who exclusively breastfed for longer than 6 months weighed 1.38 kg less than those who did not breastfeed [51]. In mothers without a history of gestational diabetes, breastfeeding duration was associated with a decreased risk of type 2 diabetes mellitus; for each year of breastfeeding, there was a decreased risk of 4% to 12% [52]. The longitudinal Nurses' Health Study noted an inverse relationship between the cumulative lifetime duration of breastfeeding and the development of rheumatoid arthritis. If cumulative duration of breastfeeding exceeded 12 months,

the relative risk of rheumatoid arthritis was 0.8 (95% CI: 0.8–1.0) and if the cumulative duration of breastfeeding was longer than 24 months, the relative risk of rheumatoid arthritis was 0.5 (95% CI: 0.3-0.8) [53]. An association between cumulative lactation experience and the incidence of adult cardiovascular disease was reported by the Women's Health Initiative in a longitudinal study of more than 139000 postmenopausal women [54]. Women with a cumulative lactation history of 12 to 23 months had a significant reduction in hypertension (OR: 0.89; 95% CI: 0.84-0.93), hyperlipidemia (OR: 0.81: 95% CI: 0.76- 0.87), cardiovascular disease (OR: 0.90; 95% CI: 0.85-0.96), and diabetes (OR: 0.74; 95% CI: 0.65-0.84). Cumulative duration of breastfeeding of longer than 12 months is associated with a 28% decrease in breast cancer (OR: 0.72; 95% CI: 0.65-0.8) and ovarian cancer (OR: 0.72; 95% CI: 0.54-0.97) [8].

5.1 What more can be done to Improve EBF Practice

Globally the variations persisting in EBF rate in different regions might be due to cultural, economic and socio-demographic differences across areas. Besides, all the countries probably are not look forward to enhancing the EBF rate with the same intensity which may also contribute to the discrepancy. The other possible reasons for the variation in EBF practice found in different studies may be the different methods used for measuring EBF [55]. This study revealed a number of factors such as mothers' education and occupation, fathers' education, mass media access, mode of delivery, antenatal care (ANC) and postnatal care (PNC) for mothers and breastfeeding counseling were independently and significantly associated with EBF practice. some study infers that, illiterate mothers were more likely to provide EBF to their infants and the practice rate of EBF was significantly reduced with the increase in mothers' educational status [19]. This could be explained as the fact that educated mothers have better job opportunities and they are likely to join services. Therefore, educated and employed mothers may not have or may not be able to manage enough time during working hours to breastfeed their infants [22]. Additional factors such as weaning as a part of preparation to get back to work, maternal fatigue and the pressure of fulfilling the demands of work may also contribute to this issue [56]. Interventions that need to be considered to improve EBF practice include increasing media coverage regarding the awareness programs of breastfeeding, establishing breastfeeding-friendly working environment for working mothers and work-site day care centers for infants, establishing maternal health clinics and health extension programs throughout the country so that more number of pregnant women and mothers can receive appropriate health services, strengthening infant feeding counseling both at the community and institutional levels, discouraging home delivery, extending maternity leave up to the first six months after delivery and introducing paternity leave at least for first one or two months of infants' delivery. Initiatives should be taken for the proper execution of the recommended interventions which would be able to significantly increase the EBF practice among mothers [55].

6. CONCLUSION

Breastfeeding practice is shaped by various sociocultural and physiological factors which can impact, either alone or in combination, on a mother's choice and ability to successfully initiate and maintain exclusive breastfeeding of her infant. The present review has found that the most freguently associated factors with breastfeeding exclusively for the first 6 months of an infant's life were maternal employment, maternal education, maternal age, and mode of delivery. The present research therefore recommends that health care providers understand these determinants of breastfeeding so that they can provide detailed practical guidance to help mothers to overcome barriers where possible and, in doing so, assist in improving maternal and infant health outcomes. Future research should examine the possible causations between key influencing factors and breastfeeding patterns and practices in the south Asian region by deploying more appropriate research designs, such as cohort studies, which are able to analyze follow-up data, and can therefore produce more accurate and insightful results.

HIGHLIGHTS

- Exclusive breastfeeding practice in developing countries hovering around 50% in best scenario and 35% in rest of the cases according to UNICEF global database of 2019.
- Exclusively breastfed had a large and statistically significant reduction in risk for

hospitalization for diarrhea, respiratory diseases and childhood obesity.

- EBF decreases postpartum blood loss and more rapid involution of the uterus of the mother's; the rate of abuse/ neglect increases for mothers who did not breastfeed as opposed to those who did.
- Survival curves of different studies reveals the factors most frequently associated with the breastfeeding exclusively were maternal employment, education, age, mode of delivery, post-natal care and adequacy of breast milk.
- Awareness programs, counselling, improving sociocultural context, positive working environment, improving healthcare facilities might be beneficial.

CONSENT

It is not applicable.

ETHICAL APPROVAL

Ethical approval was obtained from the Ethical Committee, Noakhali Science & Technology University, Bangladesh as per the rule of conduct.

ACKNOWLEDGEMENTS

The authors would like to acknowledge the support of Department of Food Technology & Nutrition Science & Research Cell, Noakhali Science & Technology University (NSTU). The authors also would like to acknowledge the support of Research Cell, NSTU.

COMPETING INTERESTS

Authors have declared that no competing interests exist.

REFERENCES

- Kramer MS, Kakuma R. Optimal duration of exclusive breastfeeding. Cochrane database of systematic reviews, Art. No.: CD003517. 20012;8. DOI: 10.1002/14651858..pub2
- Arifeen S, et al. Exclusive breastfeeding reduces acute respiratory infection and diarrhea deaths among infants in Dhaka slums. Pediatrics. 2001;108(4):e67-e67.
- Chung M, et al. Breastfeeding and maternal and infant health outcomes in developed countries. Evid Technol Asses (Full Rep). 2007;153(153):1-186.

- 4. Butte NF, Lopez-Alarcon MG, Garza C, Nutrient adequacy of exclusive breastfeeding for the term infant during the first six months of life. World Health Organization; 2002.
- 5. Organization WH. Global strategy for infant and young child feeding. World Health Organization; 2003.
- Salami LI. Factors influencing breastfeeding practices in Edo state, Nigeria. African Journal of Food, Agriculture, Nutrition and Development. 2006;6(2).
- 7. Lavender T, McFadden C, Baker L. Breastfeeding and family life. Maternal & Child Nutrition. 2006;2(3):145-155.
- Beral V, et al. Collaborative group on hormonal factors in breast cancer: Breast cancer and abortion: Collaborative reanalysis of data from 53 epidemiological studies, including 83000 women with breast cancer from 16 countries. Lancet. 2004;363(9414):1007-1016.
- Egata G, Berhane Y, Worku A. Predictors of non-exclusive breastfeeding at 6 months among rural mothers in east Ethiopia: a community-based analytical crosssectional study. International Breastfeeding Journal. 2013;8(1):8.
- Setegn T, et al. Factors associated with exclusive breastfeeding practices among mothers in Goba district, south east Ethiopia: A cross-sectional study. International Breastfeeding Journal. 2012; 7(1):17.
- 11. Black RE, et al. Maternal and child undernutrition and overweight in lowincome and middle-income countries. The Lancet. 2013;382(9890):427-451.
- 12. Apanga PA. A review on facilitators and barriers to exclusive breastfeeding in West Africa. Benefits. 2014;4(24):1-15.
- Elyas L, et al. Exclusive breastfeeding practice and associated factors among mothers attending private pediatric and child clinics, Addis Ababa, Ethiopia: a cross-sectional study. International Journal of Pediatrics; 2017.
- 14. National Institute of Population Research and Training (NIPORT), a.I., Bangladesh Demographic and Health Survey 2017-18: Key Indicators. Dhaka, Bangladesh and Rockville, Maryland, USA: NIPORT, and ICF; 2019.
- 15. Ghwass MMA, Ahmed D. Prevalence and predictors of 6-month exclusive breastfeeding in a rural area in Egypt.

Breastfeeding Medicine. 2011;6(4):191-196.

- Radhakrishnan S, Balamuruga SS. Prevalence of exclusive breastfeeding practices among rural women in Tamil Nadu. International Journal of Health & Allied Sciences. 2012;1(2):64.
- El-Gilany AH, Shady E, Helal R. Exclusive breastfeeding in Al-Hassa, Saudi Arabia. Breastfeeding Medicine. 2011;6(4):209-213.
- 18. Jones JR, et al. Factors associated with exclusive breastfeeding in the United States. Pediatrics. 2011;128(6):1117-1125.
- Tan KL. Factors associated with exclusive breastfeeding among infants under six months of age in peninsular Malaysia. International Breastfeeding Journal. 2011; 6(1):2.
- 20. Echamo M. Exclusive breast feeding in Arbaminch, SNNPR, Ethiopia. Harar Bull Health Sci. 2012;5:44-59.
- Seid AM, Yesuf ME, Koye DN. Prevalence of exclusive breastfeeding practices and associated factors among mothers in Bahir Dar city, Northwest Ethiopia: A community based cross-sectional study. International Breastfeeding Journal. 2013;8(1):14.
- Mekuria G, Edris M. Exclusive breastfeeding and associated factors among mothers in Debre Markos, Northwest Ethiopia: A cross-sectional study. International Breastfeeding Journal. 2015;10(1):1.
- Maarti P, Rashid A, Narayan K. Prevalence of exclusive breast feeding and its correlates in an urban slum in Western India. International e-Journal of Science, Medicine and Education. 2009;3(2):14-18.
- 24. UNICEF, Exclusive breastfeeding rate, by UNICEF region. UNICEF global databases, based on MICS, DHS and other Nationally Representative Sources; 2013-2018.
- 25. Agampodi SB, Agampodi TC, Piyaseeli UKD. Breastfeeding practices in a public health field practice area in Sri Lanka: A survival analysis. International Breastfeeding Journal. 2007;2(1):13.
- 26. Kasahun AW, et al. Predictors of exclusive breastfeeding duration among 6–12 month aged children in Gurage zone, South Ethiopia: A survival analysis. International Breastfeeding Journal. 2016;12(1):20.
- 27. Alzaheb RA. Factors influencing exclusive breastfeeding in Tabuk, Saudi Arabia.

Clinical Medicine Insights: Pediatrics. 2017;11:1179556517698136.

- El Shafei AMH, Labib JR. Determinants of exclusive breastfeeding and introduction of complementary foods in rural Egyptian communities. Global Journal of Health Science. 2014;6(4):236.
- 29. Vafaee A, et al. Prevalence of exclusive breastfeeding during the first six months of life and its determinant factors on the referring children to the health centers in Mashhad, Northeast of Iran-2007. J Appl Sci. 2010;10(4):343-8.
- Dorgham LS, et al. Assessment of initiation of breastfeeding, prevalence of exclusive breast feeding and their predictors in Taif, KSA. Life Sci J. 2014;11(1):1-9.
- 31. Al-Akour NA, Okour A, Aldebes RT. Factors associated with exclusive breastfeeding practices among mothers in Syria: A cross-sectional study. Journal of Advances in Medicine and Medical Research. 2014;2713-2724.
- Alyousefi NA, et al. Factors influencing Saudi mothers' success in exclusive breastfeeding for the first six months of infant life: a cross-sectional observational study. International Journal of Medical Research & Health Sciences. 2017;6(2): 68-78.
- Quigley MA, Kelly YJ, Sacker A. Breastfeeding and hospitalization for diarrheal and respiratory infection in the United Kingdom Millennium Cohort Study. Pediatrics. 2007;119(4):e837-e842.
- 34. Hanieh S, et al. Exclusive breast feeding in early infancy reduces the risk of inpatient admission for diarrhea and suspected pneumonia in rural Vietnam: A prospective cohort study. BMC Public Health. 2015;15 (1):1166.
- 35. Koyanagi A, et al. Effect of early exclusive breastfeeding on morbidity among infants born to HIV-negative mothers in Zimbabwe. The American Journal of Clinical Nutrition. 2009;89(5):1375-1382.
- Mihrshahi S, et al. Prevalence of exclusive breastfeeding in Bangladesh and its association with diarrhoea and acute respiratory infection: Results of the multiple indicator cluster survey 2003. Journal of Health, Population and Nutrition. 2007;25 (2):195.
- 37. Jingxiong J, et al. Relationship of parental characteristics and feeding practices to overweight in infants and young children in

Beijing, China. Public Health Nutrition. 2009;12(7):973-978.

- Frye C, Heinrich J. Trends and predictors of overweight and obesity in East German children. International Journal of Obesity. 2003;27(8):963-969.
- Simon VGN, Souza JMPD, Souza SBD. Breastfeeding, complementary feeding, overweight and obesity in pre-school children. Revista de Saude Publica. 2009; 43:60-69.
- Moschonis G, Grammatikaki E, Manios Y. Perinatal predictors of overweight at infancy and preschool childhood: the GENESIS study. International Journal of Obesity. 2008;32(1):39-47.
- 41. Twells L, Newhook LA. Can exclusive breastfeeding reduce the likelihood of childhood obesity in some regions of Canada? Canadian Journal of Public Health. 2010;101(1):36-39.
- 42. Lawlor D, et al. Infant feeding and components of the metabolic syndrome: Findings from the European Youth Heart Study. Archives of Disease in Childhood. 2005;90(6):582-588.
- 43. Fewtrell M. The long-term benefits of having been breast-fed. Current Paediatrics. 2004;14(2):97-103.
- 44. Taylor JS, et al. A systematic review of the literature associating breastfeeding with type 2 diabetes and gestational diabetes. Journal of the American College of Nutrition. 2005;24(5):320-326.
- 45. Kimpimäki T, et al. Short-term exclusive breastfeeding predisposes young children with increased genetic risk of Type I diabetes to progressive beta-cell autoimmunity. Diabetologia. 2001;44(1): 63-69.
- Horta BL, Loret de Mola C, Victora CG. Breastfeeding and intelligence: A systematic review and meta□analysis. Acta paediatrica. 2015;104:14-19.
- Victora CG, et al. Association between breastfeeding and intelligence, educational attainment, and income at 30 years of age: a prospective birth cohort study from Brazil. The Lancet Global Health. 2015; 3(4):e199-e205.
- Husk JS, Keim SA. Breastfeeding and autism spectrum disorder in the National Survey of Children's Health. Epidemiology. 2015;26(4):451-457.
- 49. Henderson JJ, et al. Impact of postnatal depression on breastfeeding duration. Birth. 2003;30(3):175-180.

- 50. Strathearn L, et al. Does breastfeeding protect against substantiated child abuse and neglect? A 15-year cohort study. Pediatrics. 2009;123(2):483-493.
- 51. Krause KM, et al. Effect of breast-feeding on weight retention at 3 and 6 months postpartum: Data from the North Carolina WIC Programme. Public Health Nutrition. 2010;13(12):2019-2026.
- 52. Schwarz EB, et al. Lactation and maternal risk of type 2 diabetes: A population-based study. The American journal of medicine, 2010;123(9):863:e1-863. e6.
- Karlson EW, et al. Do breast-feeding and other reproductive factors influence future risk of rheumatoid arthritis?: Results from

the Nurses' Health Study. Arthritis & Rheumatism, 2004;50(11):3458-3467.

- Schwarz EB, et al. Duration of lactation and risk factors for maternal cardiovascular disease. Obstetrics and Gynecology. 2009; 113(5):974.
- 55. Hossain M, et al. Exclusive breastfeeding practice during first six months of an infant's life in Bangladesh: a country based cross-sectional study. BMC Pediatrics. 2018;18(1):93.
- Asfaw MM, Argaw MD, Kefene ZK. Factors associated with exclusive breastfeeding practices in Debre Berhan District, Central Ethiopia: A cross sectional community based study. International Breastfeeding Journal. 2015;10(1):23.

© 2020 Rahman et al.; This is an Open Access article distributed under the terms of the Creative Commons Attribution License (http://creativecommons.org/licenses/by/4.0), which permits unrestricted use, distribution, and reproduction in any medium, provided the original work is properly cited.

Peer-review history: The peer review history for this paper can be accessed here: http://www.sdiarticle4.com/review-history/56684